Natrelle

Your guide to **breast** augmentation



Table of contents

Pre-breast augmentation surgery	4
The surgery	13
Post-breast augmentation care	15
Frequently asked questions	16
Patient surgery record	20
Warranty	24
Glossary	27

Bold words appearing within this brochure are defined in the glossary.



Are breast implants right for you?

To be a good candidate and to know if **breast** augmentation surgery is right for you, you should:

Educate yourself

Take time to become informed. Many women begin by asking friends and family who have had breast implant surgery, and some also go to the internet for information. However, your surgeon is your most valuable source. Trust their expertise to help you understand the risks and benefits associated with breast implants and surgery, as well as the limitations that may exist due to the characteristics of your breast tissue and body type.¹

Do it for yourself

Your personal motivation for surgery is one of the most important considerations in your decision-making process. Spend some time evaluating why you believe surgery is right for you. Surgeons who use Natrelle® implants will help you understand the process and what to expect from your surgery. Once you've carefully considered all the information provided and consulted with your surgeon, you should be able to establish whether you feel breast augmentation is the right option for you.

Set realistic expectations

To feel good about your body, you need to have realistic expectations. There are many reasons to enhance the size and shape of your breasts, and the right fit is one that balances what you want with what will complement your body type and what your breast tissue will allow.\(^1\) Taking these items into consideration is your first step towards getting the best possible result for you. That's why it's important to talk honestly with your surgeon about expectations for your surgery.

Current generation silicone implants

Silicone implants have been available in Canada since 2006 for both breast augmentation and **breast reconstruction** surgery.^{2,3} They have been used extensively throughout the world and are often preferred over **saline**-filled implants, as they are thought to look and feel more natural.⁴

Over the past years, silicone implant technology has evolved to:5-8

- · Hold their shape better over time
- Provide high satisfaction to both patients and surgeons
- Have fewer complications—such as rupturing and capsular contracture
- Provide more implant shapes and sizes

Improvements in silicone implant technology are intended to provide you with a more natural look.⁹



Actual Natrelle® patient. Individual results may vary.

Help find the right fit for you

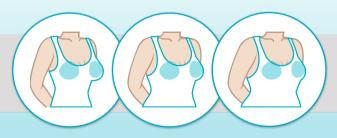
Everyone's body is different. Even the smallest difference is important when it comes to selecting the right kind of breast implant. Before your surgeon recommends an implant, they will perform a series of comprehensive measurements and evaluate your skin and breast tissue characteristics in a process known as biodimensional planning. These measurements play a key role in determining what kind of implant fits your unique shape.^{1,10}

Your surgeon may consider:1,10

- The symmetry of your breasts
- The width of your breasts
- Your skin and breast-tissue characteristics
- The locations of the incision and the implant
- · Your goals and desires for surgery

Careful **pre-operative** planning is important because a breast implant that is too large for your tissue can result in excessive stretching of the skin and can contribute to the need for future corrective surgeries. It can also speed up the effects of gravity and result in earlier drooping or sagging, or may even be noticeable under your skin.^{1,10} Work with your surgeon to achieve your desired results that suit your lifestyle.

It is important to consider how both the size and shape of the breast implants fit your body. Choosing a breast implant involves so much more than just choosing a cup size or volume. The size and shape of the breast implant should be as unique as your body type. The image below shows the same implant volume on 3 different body shapes:



Height: 178 cm Weight: 64 kg Height: 167 cm Weight: 61 kg Height: 156 cm Weight: 60 kg

Questions to consider

asking your surgeon pre-operatively

Asking your surgeon the right questions and sharing any concerns you may have are important steps in getting the individual results that are right for you. Please consider the following important questions for discussion at your next consultation:				
\checkmark	What is your experience with Natrelle® implants?			
\checkmark	Which Natrelle® INSPIRA® breast implants do you recommend for my body to give me the look I would like to achieve?			

✓	Will implants alone give me the look I want, or will I need an additional procedure?
----------	--

- Do you have any before-and-after photos of patients with Natrelle® breast implants that I can see?
- Do you have any Natrelle® INSPIRA® breast implants I can feel?
- Are silicone breast implants safe?
- ✓ Where will my incision be? Will I have a scar?
- Is there anything I can do to potentially minimize the look of scars?
- What are the potential risks and complications with breast augmentation surgery?
- How will breast implants affect having a mammogram?
- Can I breastfeed after having implants? Will my breast implants change after childbirth/breastfeeding?
- How would the look of my augmented breasts change if I lose or gain weight?
- What can I expect during my recovery after surgery?
 When can I resume normal activities? On average, how soon after surgery can patients exercise?
- ✓ How long do breast implants last?

The **Natrelle**[®] **Inspira**[®] collection

The Natrelle® Inspira® Collection offers a variety of implants in different profiles and sizes. The right implant for you is a balance between the look you desire and what your breast measurements and tissue characteristics will allow.¹ To help your surgeon achieve your desired look, Natrelle® Inspira® offers a wide range of different implant options.¹¹ Your plastic surgeon will discuss with you the implant size that will help you achieve the results that are right for you.



Width

Selecting the proper implant width is critical to help ensure your long-term satisfaction with your breast surgery. Natrelle® breast implants are available in different diameters, so your surgeon will be able to find the right match to fit the width of your breast, creating a more natural look.^{1,10}

Volume

Breast implants are measured by volume (cubic centimetres **[cc]** or grams), not cup size. Selecting the right volume for your body is key to achieving your desired look. Natrelle® offers a wide range of volumes, so you and your surgeon will be able to find the volume that you are looking for.^{1,10}

Projection


Projection means the distance your implants will extend forward from your chest wall. A higher projection can be a way to give the impression of a larger breast size. Only Natrelle® offers you 5 different projection options, all with optimal fill, to meet your aesthetic goals.^{1,10}

Round breast implants

The upper part, or upper pole, of the breast can lose fullness over time due to gravity, resulting in a flatter, emptier look. Round implants fill out the existing breast tissue by adding volume, particularly to the upper pole of the breast, resulting in a "rounded" look.¹²

Gel

Only Natrelle® offers 3 different choices of silicone gels, which differ in firmness.¹ You should consult with your surgeon on which of these gel fillers may best suit your needs.



TruFORM® 1 Soft

The softest gel

TruFORM® 2 Slightly firm


A slightly firmer gel, offering shape control with natural movement and feeling

TruFORM® 3 Firm

The firmest gel for ultimate shape and control

Shell

Every Natrelle® Inspira® breast implant is surrounded by a state-of-the-art breast implant shell that is designed to keep the gel inside. This may reduce the risk of some breast implant complications.^{8, 13}



"After the surgery,

my breasts
looked amazing.

They were buoyant, they were voluptuous, they were a perfect fit for my body."

-Laurelly



Pre- vs. post-augmentation: Real Natrelle® Inspira® patients

Minimal fullness



Very little fullness on top

Natrelle® Inspira® style SCM-310











Photos provided by Dr. Allen Gabriel.

Moderate fullness



Full look with slight roundness on top

Natrelle® Inspira® style SSM-310







Photos provided by Dr. Gaurav Bharti.

Enhanced fullness



Fuller look with more roundness on top

Natrelle® Inspira® style SCF-650



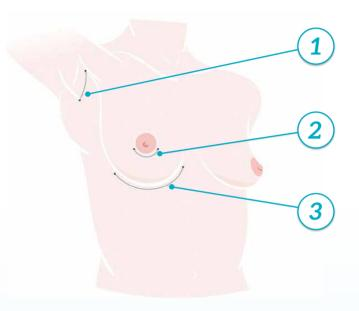
Photos provided by Dr. Allen Gabriel. Actual Natrelle® patients. Individual results may vary.

The surgery

Incision-site

options

There are three common incision sites:14



1 Transaxillary (under the arm)

The incision is more concealed than the periareolar and is associated with less difficulty than the periareolar incision site when breastfeeding.

Periareolar (around the nipple)

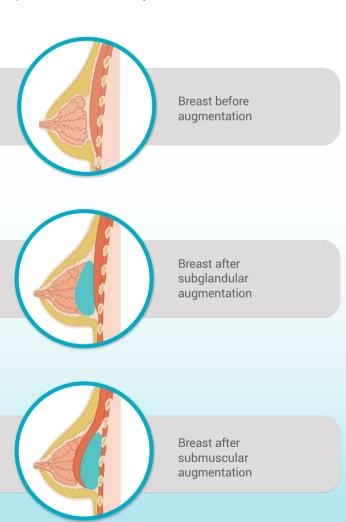
This incision is typically more concealed but is associated with a higher risk of being unable to successfully breastfeed, as compared to other incision sites.

Inframammary (within the breast fold)

This is the most widely used method and is associated with less difficulty than the periareolar incision site with breastfeeding. Additionally, the incision is often well concealed in the fold under the breast.

Determining the placement of **your breast implants**¹³

Your breast implant can be placed either wholly or partially under the **pectoralis** major "pec" muscle (**submuscular** or **dual plane**, respectively), or on top of the muscle and under the breast glands (**subglandular**). Discuss with your surgeon the advantages and disadvantages of the implant placement selected for you.



What to expect

during your recovery

Your experiences during recovery are directly affected by what happens during your surgery. Shorter recovery times are now more common, thanks to advances in surgical techniques. During the immediate healing process (up to 3 months), it is generally recommended that you wear a post-operative surgical bra or breast binder to help stabilize the implants. Additionally, you will be required to refrain from vigorous exercise or other activities.7 For more information on what you can expect during and after your surgery, speak with your surgeon.

Post-operative checklist

Review this checklist with your surgeon to ensure you have received all your required information after your surgery



Device identification card(s) Supplied to you following surgery



Device tracking form

Completed and returned by your surgeon's office to Allergan, if applicable



Post-operative care

Information for your specific post-operative care provided by your surgeon's office

Frequently asked **questions**

Are silicone implants safe to use?

Silicone is used safely in many medical devices and products, including pacemakers and heart valves, artificial joints, medical tubing, as well as everyday household items like baking pans, detergents, and fabrics. ^{15, 16} Silicone gel-filled breast implants are arguably the most studied medical devices in the world—there have been decades of research evaluating the safety and effectiveness of silicone implants. ¹⁶ Silicone implants have been used extensively throughout the world, and are thought to look and feel natural. ⁴

What are the potential complications with silicone implants?

Rupture

Breast implants are not lifetime devices. ¹ Breast implants can **rupture** when the shell develops a tear or hole. Ruptures are more likely to occur the longer the implant is implanted. If your surgeon determines you have signs of a rupture, you should discuss having the implant and any gel removed, with or without replacement of the implant. ¹⁷

Capsular contracture

The scar tissue (capsule) that normally forms around the implant may tighten and squeeze the implant, making your breast feel firmer and sometimes painful. This is called capsular contracture. Because commonly in revision augmentation than in primary augmentation.

Anaplastic large cell lymphoma (ALCL)

Anaplastic large cell lymphoma (ALCL) is a type of cancer that begins in the cells of the immune system. ²⁰ It can occur in children and adults, including women with or without breast implants. Over the last two decades, there have been reports of ALCL occurring in women with breast implants. This has led the medical community to recognize a new and different type of ALCL referred to as Breast Implant-Associated ALCL, or BIA-ALCL for short.

Breast implant-associated anaplastic large cell lymphoma (BIA-ALCL)
BIA-ALCL is not breast cancer—it is a type of non-Hodgkin's lymphoma (cancer of the immune system). In most cases, BIA-ALCL is found in the scar tissue and fluid near the implant, but, in some cases, it can spread throughout the body. In the cases that it has spread beyond the scar tissue and fluid near the implant, rare cases of death have been reported.²¹

Health Canada recognizes a higher risk of BIA-ALCL with implants having a textured surface, especially those with a more highly textured surface as opposed to implants with a smoother surface.²¹

Do breast implants increase my likelihood of breast cancer?

Reports in the medical literature indicate that patients with breast implants are not at a greater risk than those without breast implants for developing breast cancer. Women with breast implants are still able to have accurate **mammograms**, though it may be more difficult. Women should ask to have their mammography exams performed and interpreted at centres experienced in the evaluation of women with breast implants. Other breast screening exams such as ultrasound and MRI can also be performed when necessary.

Can breast implants impact a mother's ability to breastfeed?

Studies have shown that mothers with breast implants do not have higher levels of silicone concentration in their breast milk than women who do not have breast implants. Many women with breast implants have successfully breastfed their children. However, breast surgery of any kind has the potential to impact **lactation** ability. Your plastic surgeon will discuss your options for incision placement, implant position, and other factors that could affect future breastfeeding.¹³





Patient surgery record

Use this section to record important dates and contact information related to **your breast surgery**

Surgery date:
Surgery location:
Contact person at surgery location:
Contact phone number:
Post-operative appointment date:

Notes



"I feel like this is my true self,

this is who I am—
I'm really happy with the results."

-Patricia



Silicone-filled

breast implants

The Natrelle® ConfidencePlus™ Warranty Program:

	Rupture	Capsular contracture (Baker grade III/IV) [‡]	Late seroma [‡]	BIA-ALCL [§]
Complimentary product replacement*	Lifetime	10 years	10 years	Lifetime
Financial assistance [†]	Up to \$3,500 USD within 10 years			Up to \$7,500 USD
Enrolment fee		Automatic—there is no fee		

For any warranty claim initiated on or after January 1, 2020.

Saline-filled

breast implants

The Natrelle® ConfidencePlus™ Warranty Program:

	Saline deflation	Capsular contracture (Baker grade III/IV)‡	Late seroma‡	BIA-ALCL§
Complimentary product replacement*	Lifetime (Complimentary round silicone- gel implant upgrades upon request)	10 years	10 years	Lifetime
Financial assistance [†]	Up to \$1,200 USD within 10 years			Up to \$7,500 USD
Enrolment fee	Automatic—there is no fee			

For any warranty claim initiated on or after January 1, 2020.

The Natrelle® ConfidencePlus™ Premier Warranty Program (saline warranty upgrade):

When purchased within 45 days following implantation surgery, the Natrelle® ConfidencePlus™ Premier Warranty Program includes all the benefits of the ConfidencePlus™ Warranty Program, plus:

	Saline deflation		
Financial assistance [†]	Q Up to \$3,500 USD within 10 years		
Enrolment fee	\$200 USD—must enrol within 45 days of implantation surgery		

The Natrelle® ConfidencePlus™ warranty does not include coverage for elective or preventative removal of breast implants.

For complete Natrelle® ConfidencePlus™ Warranty Program details and restrictions, please visit Natrelle.ca

BIA-ALCL, breast implant-associated anaplastic large cell lymphoma.
* Free **contralateral** breast implant replacement at surgeon's request.
+ For out-of-pocket expenses not covered by insurance; subject to review and approval by Allergan following submission of all required documentation.
+ For cases diagnosed within 10 years of the original surgery date.

§ BIA-ALCL coverage applies to all Natrelle® breast implants.

Our **long-standing commitment** to creating a natural look and feel



medical aesthetics company²²



years as a global leader in breast aesthetics 13*



countries worldwide²³

Glossary

The defined words in this glossary are **bold** the first time they appear within this brochure.

Anaplastic large cell lymphoma (ALCL): A type of lymphoma, which is a cancer that begins in the cells of the immune system and can also occur in the breasts. A variety of ALCLs may occur in women with or without breast implants. When associated with implants, ALCL is often referred to as Breast Implant-Associated Anaplastic Large Cell Lymphoma (BIA-ALCL). ALCL is not the same as primary breast cancer.

Areola: The pigmented or darker-coloured area of skin surrounding the nipple of the breast.

Augmentation: To make something larger in size.

Axillary nodes: Nodes located in the armpit area.

Bilateral: Affecting the right and left sides of the body (i.e., both breasts).

Breast augmentation: A surgical procedure to increase breast size. For this brochure, it refers to the placement of a breast implant.

Breast reconstruction: A surgical procedure to replace breast tissue that has been removed due to cancer or trauma, or that has failed to develop properly due to a severe breast abnormality.

Capsular contracture: A tightening of the tissue capsule surrounding an implant, resulting in firmness or hardening of the breast and squeezing of the implant if severe. Capsular contracture is classified by Baker grades, where grades III or IV are the most severe, and contracture often results in the need for additional surgery because of pain and possible abnormal appearance. Capsular contracture can be a risk for rupture.

Capsule: Scar tissue that forms around the breast implant.

cc: Cubic centimetre—the measurement used for breast volume.

Contralateral: Opposite side.

Double capsule: The implant and breast are found as 2 separated layers, or capsules, rather than as one unified capsule.

Drain: Tubes may be placed at the site of implant(s) postsurgery in order to remove any excess fluid buildup.

Dual plane placement: Placement of breast implants partially underneath the chest muscles.

Hematoma: A collection of blood within a space.

Incision: A cut made to the body tissue during surgery.

Inframammary: Below the breast. An inframammary incision is an incision made in the fold below the breast.

Lactation: The production and secretion of milk by glands in the breast.

Mammograms: A type of X-ray examination of the breast used to detect cancer.

Pectoralis: Major muscle of the chest; also known as "pec."

Periareolar. Around the darkened or pigmented area surrounding the nipple of the breast.

Post-operative: After surgery.

Primary augmentation: The first time a breast implant is placed for the purpose of breast augmentation.

Pre-operative: Before surgery.

Revision augmentation: The correction or improvement of primary augmentation. For this brochure, it refers to the surgical removal and replacement of breast implants.

Rupture: A tear or hole in the implant shell. Saline implants will deflate when they rupture.

Saline: A liquid solution that is made up of water and a small amount of salt.

Seroma: A buildup of the watery portion of the blood in a tissue location.

Subglandular placement: Placement of breast implants underneath and within the breast glands, but on top of the chest muscles.

Submuscular placement: Placement of breast implants wholly or partially underneath the chest muscles.

Symmetry: Having proportion of shape, size, and position between the two breasts.

Transaxillary: Axillary pertains to the armpit area. A transaxillary incision is an incision made in the armpit area.

Unilateral: Affecting either the right or left side of the body (i.e., one breast).

References

- 1. Allergan Inc. Breast Augmentation with Natrelle® Gel-Filled Breast Implants: Directions for Use. LDOC-02502, Rev.05. 2020.
- 2. Health Canada. Summary Basis of Decision (SBD) for Natrelle® Highly Cohesive Silicone-Filled Breast Implants 2012 [last accessed 2020 July 31]. Available from: http://www.hc-sc.gc.ca/dhp-mps/prodpharma/sbdsmd/md-im/sbd_smd_2012_natrelleround_61865_60524-eng.php.
- Health Canada. Summary Basis of Decision (SBD) for Mentor Memory Gel™ Silicone-Filled Breast Implants 2014 [last accessed 2020 July 31]. Available from: http:// www.hc-sc.gc.ca/dhp-mps/prodpharma/sbd-smd/mdim/sbd_smd_2014_mentorround_69312-eng.php.
- Spear SL, Jespersen MR. Breast implants: Saline or silicone? Aesthet Surg J. 2010;30(4):557-70.
- Bengtson BP, Van Natta BW, Murphy DK, Slicton A, Maxwell GP, Group SUCCS. Style 410 highly cohesive silicone breast implant core study results at 3 years. Plast Reconstr Surg. 2007;120(7):40s-8s.
- 6. Adams Jr WP. Form-stable cohesive gel implants: Advantages and technical essentials. Innovations in Plastic Surgery. 2007;1(3):7-14.
- 7. Maxwell GP, Scheflan M, Spear S, Nava MB, Hedén P. Benefits and limitations of macrotextured breast implants and consensus recommendations for optimizing their effectiveness. Aesthet Surg J. 2014;34(6):876-81.
- 8. Maxwell GP, Gabriel A. The evolution of breast implants. Plast Reconstr Surg. 2014;134:12s-7s.
- 9. Spear SL, Hedén P. Allergan's silicone gel breast implants. Expert Rev Med Devices. 2007;4(5):699-708.
- Tebbetts JB, Adams WP. Five critical decisions in breast augmentation using five measurements in 5 minutes: The high five decision support process. Plast Reconstr Surg. 2005;116(7).
- **11.** Allergan Inc. Data on File: Allergan Breast Portfolio Product Options Summary Guide, INT/1045/2017(2), October 2018.
- **12.** Allergan Technical File. Clinical review for single lumen silicone gel-filled breast implants. Allergan Inc. 2009.
- 13. Bondurant S, Ernster V, Herdman R. Safety of silicone breast implants: Report of the committee on the safety of silicone breast implants (IOM). Washington, DC: National Academy Press; 1999.
- 14. Natrelle® Augmentation surgery planner. Allergan Inc., LDOC-02502 Rev.04 09/2017.

- 15. Yoshida SH, Chang CC, Teuber SS, Gershwin ME. Silicon and silicone: Theoretical and clinical implications of breast implants. Regul Toxicol Pharmacol. 1993;17(1):3-18.
- **16.** Grigg M. Information for Women about Safety of Silicone Breast Implants: National Academies Press; 2000.
- 17. Handel N, Garcia ME, Wixtrom R. Breast implant rupture: Causes, incidence, clinical impact, and management. Plast Reconstr Surg. 2013;132(5):1128-37.
- **18.** Yang N, Muradali D. The augmented breast: A pictorial review of the abnormal and unusual. Am J Roentgenol. 2011;196(4):W451-W60.
- **19.** Maxwell GP, Van Natta BW, Bengtson BP, Murphy DK. Ten-year results from the Natrelle 410 anatomical formstable silicone breast implant core study. Aesthet Surg J. 2015;35(2):145-55.
- **20.** NCI dictionary of terms. NCI Dictionary of Cancer Terms [last accessed 2020 March]. Available from: http://www.cancer.gov/dictionary.
- 21. Health Canada. Breast implants 2020 [updated January 2020; last accessed 2020 July 31]. Available from: https://www.canada.ca/en/health-canada/services/drugs-medical-devices/breast-implants.html.
- **22.** Medical Insight, Inc. Global Aesthetic Market XI: Acceleration in some segments offset by slowdown in others. January 2013.
- 23. Allergan Inc. Data on File: Implant availability worldwide, INT/0249/2017(1), May 2018.

Educate yourself about the risks as well as **the rewards**

Breast augmentation surgery is not without risks and complications. The decision whether or not to have surgery and which procedure is right for you should be discussed with a trained and certified plastic surgeon.

For a full listing of risks and complications, please visit www.allergan.ca/en-ca/products/medical-devices.aspx

For more information, visit natrelle.ca



Allergan Aesthetics

Natrelle

All trademarks are the property of their respective owners. © 2020 Allergan. All rights reserved.